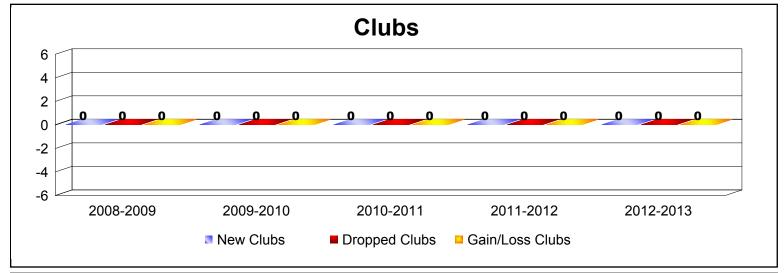
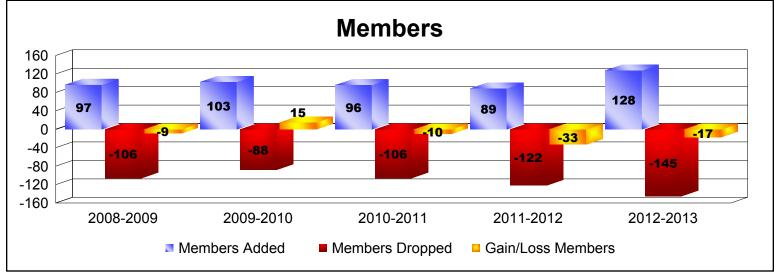
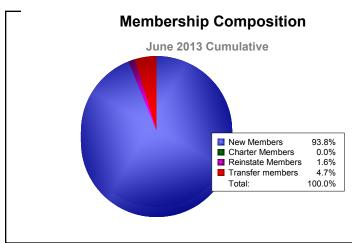
District 112 B

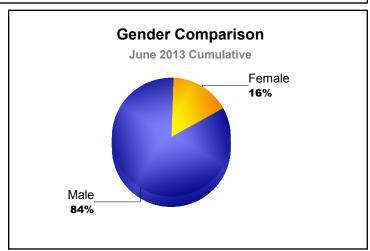
As of June 2013 Cumulative

Year	New Clubs	Dropped Clubs	Gain/ Loss Clubs	New Members	Charter Members	Reinstate Members	Transfer Members	Total Member Added	Total Members Dropped	Gain/ Loss Members
2008-2009	0	0	0	96	0	0	1	97	-106	-9
2009-2010	0	0	0	101	0	0	2	103	-88	15
2010-2011	0	0	0	93	0	2	1	96	-106	-10
2011-2012	0	0	0	83	0	1	5	89	-122	-33
2012-2013	0	0	0	120	0	2	6	128	-145	-17
Average	0	0	0	99	0	1	3	103	-113	-11









MBR0065 Page 1 of 1 9/12/2013 11:17:27AM